Datasheet Fisheye Camera

AVIGILON[™] Unity H6A Fisheye

One camera, complete security coverage

Experience up to 360° views and follow event paths without blind spots. The Avigilon Unity H6A Fisheye camera is ideal for mid-size open areas with easy installation. With 8 & 12 MP options, the proactive video and audio analytics work to ensure accuracy and enhance security.



360° & 180° Panoramic views

Maximize visibility in mid-size spaces with panoramic views. Deliver complete coverage without blind spots, reduce camera count and save on install costs.



Al-powered video analytics

Elevate safety with AI object classification, anomaly detection, tailored rules and more. Experience constant tracking that overcomes the usual fisheye blind spot directly below the lens.²



Secure & compliant

Trust that your data is well-protected with advanced cybersecurity features such as an onboard FIPS 140-3 Level 3 with onboard TPM and Secure Boot.

- ¹ Available on in-ceiling mount only.
- ² To be available post-launch.

To learn more, visit avigilon.com/h6a-fisheye.



Low-profile & easy-to-install

Install effortlessly with a paintable front plate¹ that seamlessly blends into your decor, ensuring your security is as invisible as it is effective.

AVIGILON

Audio analytics & Recording

Harness cutting-edge technology to actively detect and analyze distinct sounds, instantly flagging critical incidents. Manually activate optional recording³ for a complete security overview.



ONVIF® conformant

Integrate with existing ONVIF systems via Profile S and T, search and retrieve edge recordings with Profile G, and enable cross-functionality with third-party analytics using Profile M.

³ Microphone is turned off by default and can be manually enabled.





Specifications

IMAGE PERFORMANCE		8.0 MP	12.0 MP		
Image Sensor		1/1.8" progressive scan CMOS	1/1.6" progressive scan CMOS		
	Primary Stream	3840 x 2160	3520 x 1920		
180° Video Streaming Resolutions	Secondary Stream	1280 x 720; 640 x 360	704 x 384; 512 x 280		
	Tertiary Stream	640 x 360	512 x 280		
	Primary Stream	2048 x 2048	3520 x 3520		
360° Video Streaming Resolutions	Secondary Stream	720 x 720; 512 x 512; 384 x 384	720 x 720; 512 x 512; 384 x 384		
	Tertiary Stream	320 x 320	320 x 320		
Dewarped 180° Video	Primary Stream	2304 x 1296	3072 x 1216		
Streaming Resolutions	Secondary Stream	576 x 320	768 x 304		
Dewarped 360° Video	Primary Stream	180x2: 2304 x 928 120x3: 1536 x 928 90x4: 1152 x 928	180x2: 3072 x 1248 120x3: 2048 x 1248 90x4: 1536 x 1248		
Streaming Resolutions	Secondary Stream	180x2: 768 x 312 120x3: 512 x 312 90x4: 384 x 312	180x2: 768 x 312 120x3: 512 x 312 90x4: 384 x 312		
Horizontal Angle of	180°	188°	188°		
View (HFOV)	360°	182°	182°		
Vertical Angle of View	180°	104°	104°		
(VFOV)	360°	182°	182°		
	Full feature	25fps/30fps	25fps/30fps		
	No Video Analytics	25fps/30fps	25fps/30fps		
Max Image Rate*‡	Dewarp video	25fps/30fps	25fps/30fps		
	High Framerate 180°	33fps/40fps	N/A		
	High Framerate 360°	50fps/60fps	N/A		
Dumonoio Domono	WDR Off:	Up to 83 dB			
Dynamic Range	WDR On:	Up to 120 dB			
Camera Operating Modes		Full feature No Video Analytics (full feature with video analytics disabled) High Framerate (video analytics disabled) Dewarp video	Full feature No Video Analytics (full feature with video analytics disabled) Dewarp video		
Bandwidth Management		HDSM SmartCodec technology; Idle scene mode			
3D Noise Reduction Filte	er	Yes			

* Wide Dynamic Range (WDR) needs to be turned off to achieve an image rate above 30fps.

[‡]The max image rates listed in the table can only be achieved when using H.264 or H.265 encoding.

LENS AND IR ILLUMINATION		8.0 MP	12.0 MP			
Long	180°	1.74 mm	N/A			
Lens 360°		1.4 mm	1.74 mm			
IR Illumination Max Dist power 850 nm LEDs)	ance (high	17 m	22 m			
Minimum Illumination	With IR	0 lux	0 lux			
	Without If	0.1 lux in monochrome, 0.2 lux in colour mode	0.19 lux in monochrome, 0.38 lux in colour mode			
Max Aperture		F2.0				
IMAGE CONTROL						
Image Compression Me	thod	H.264 HDSM SmartCodec, H.265 HDSM SmartCodec, N	Notion JPEG			
Streaming		Multi-stream H.264, Multi-stream H.265, Motion JPEG				
Motion Detection		Pixel motion and classified object detection				
Tamper Detection		Yes				
Electronic Shutter Contr	ol	Automatic, Manual (1/6 to 1/8000 sec)				
Iris Control		Fixed				
Day/Night Control		Automatic, Manual				
Flicker Control		60 Hz, 50 Hz				
White Balance		Automatic, Manual				
Backlight Compensation		Adjustable				
Privacy Zones		Up to 64 zones				
Adjustable IR LEDs		Yes				
NETWORK						
Network		100BASE-TX, RJ45 Connector, CAT5e Cabling				
ONVIF		ONVIF compliance Profile S, Profile T, Profile G, and Profile M (www.onvif.org)				
Security		Password protection, HTTPS encryption, digest authentication, WS authentication, user access log, 802.1x port based authentication, FIPS 140-3 level 3 with onboard TPM, Signed and encrypted firmware				
Protocols		IPv6, IPv4, HTTP, HTTPS, SOAP, DNS, NTP, RTSP, RTCP, RTP, TCP, UDP, IGMPv3, ICMP, DHCP, Zeroconf, HSTS, DSCP				
Streaming Protocols		RTP/UDP, RTP/UDP multicast, RTP/RTSP/TCP, RTP/RTSP/HTTP/TCP, RTP/RTSP/HTTPS/TCP, HTTP				
Device Management Protocols		SNMP v2c, SNMP v3				
Secure Boot		Yes				
PERIPHERALS						
Onboard Storage		2 x microSD/microSDHC/microSDXCslots – video speed class card required. Class V10 or better recommended. Supports SD card encryption.				

AUXILIARY I/O							
Audio Compression Me	ethod	Dpus, G.711 PCM 8 kHz					
Audio Input/Output		Line level I/O and built-in microphone (can be disabled with a hardware switch)					
External I/O Terminals		Alarm In, Alarm Out					
MECHANICAL		SURFACE MOUNT	IN-CEILING MOUNT				
	Camera	145.5 mm x 145.5 mm x 71.3 mm; 5.72" x 5.72" x 2.81"	200.6 mm x 200.6 mm x 18.4 mm; 7.9" x 7.9" x 0.72"				
Dimensions (LxWxH)	With Mounting Plate	145.5 mm x 145.5 mm x 71.3 mm; 5.72" x 5.72" x 2.81"	N/A				
	With NP1 Adapter	158 mm x 158 mm x 112.3 mm; 6.2" x 6.2" x 4.4"	N/A				
	Camera	0.832 kg (1.83 lb)	0.907 kg (2.0 lb)				
Weight	With Mounting Plate	0.917 kg (2.02 lb)	N/A				
	With NPT Adapter	1.15 kg (2.54 lb)	N/A				
Max. Ceiling Thickness		N/A	31.75 mm; 1.25"				
Dome Bubble		Polycarbonate, clear	N/A				
Body		Aluminum	Polycarbonate				
Housing		Aluminum	Polycarbonate				
Finish		Cast, powder coated, close to RAL 9002	Plastic, injection molded, close to RAL 9002				
ELECTRICAL		SURFACE MOUNT	IN-CEILING MOUNT				
Power Consumption		With IR: 26 W Without IR: 12 W	12 W				
Power Source Po		VDC: 12V+/-10%, 26 W min PoE: IEEE 802.3af Class 3 PoE+: IEEE 802.3at Class 4	VDC: 12V+/-10%, 12 W min PoE: IEEE 802.3af Class 3				
Power Connector		2-pin terminal block					
RTC Battery Backup		3V manganese lithium	3V manganese lithium				
Memory		4 GB RAM, 4 GB Flash					



ENVIRONMENTAL		SURFACE MOUNT	IN-CEILING MOUNT			
Operating Temperature		-40°C to +60°C (-40°F to 140°F)	-10°C to +60°C (14°F to 140°F)			
	PoE		IR illuminator will turn off if the temperature is higher than 55°C (131°F) or below -30°C (-22°F). The illuminator will operate at 33% power if below 10°C (50°F)			
IR Illuminator Behavior		power if above 30C.	IR illuminator will turn off if the temperature is higher than 55°C (131°F). The illuminator will operate at 66% power if above 30C. The illuminator will operate at 75% power and 66% power, if below 10°C (50°F).			
Storage Temperature	•	-10°C to +70°C (14°F to 158°F)	-10°C to +70°C (14°F to 158°F)			
Humidity		0 - 100% non-condensing	0 - 95% non-condensing			
CERTIFICATIONS		SURFACE MOUNT	IRFACE MOUNT IN-CEILING MOUNT			
Certifications/Approval	S	UL, cUL, CE, ROHS, RCM, UKCA, KC, BI	., cUL, CE, ROHS, RCM, UKCA, KC, BIS, NOM			
Safety Standards		UL/CSA/IEC/EN 62368-1 (3rd edition)	_/CSA/IEC/EN 62368-1 (3rd edition), IEC/EN 62471, IC ICES-003			
Environmental IK Standards/Ratings		IK10 Impact Rating ¹ , NEMA 4X, IP66 8	10 Impact Rating ¹ , NEMA 4X, IP66 & IP67 Ingress Rating IP54 Ingress Rating			
Electromagnetic Emissions Standards		FCC Title 47 CFR Part 15, SubPart B	C Title 47 CFR Part 15, SubPart B			
Electromagnetic Immunity Standards		EN 55032, EN 61000-6-3, EN 61000-3-	l 55032, EN 61000-6-3, EN 61000-3-2, EN 61000-3-3, EN 55035, EN 61000-6-1, EN IEC 63000			
¹ Outdoor models only						

¹ Outdoor models only.

Analytics Specifications

SUPPORTED ANALYTICS EVENTS²

Objects in Area	The event is triggered when the selected object type moves into the region of interest.
Object Loitering	The event is triggered when the selected object type moves into the region of interest and then stays for an extended amount of time.
Objects Crossing Beam	The event is triggered when the specified number of objects have crossed the directional beam that is configured over the camera's field of view. The beam can be unidirectional or bidirectional.
Object Appears or Enters Area	The event is triggered by each object that enters the region of interest. This event can be used to count objects.
Object Not Present in Area	The event is triggered when no objects are present in the region of interest.
Objects Enter Area	The event is triggered when the specified number of objects have entered the region of interest.
Objects Leave Area	The event is triggered when the specified number of objects have left the region of interest.
Object Stops in Area	The event is triggered when an object moves into a region of interest and then stops moving for the specified threshold time.
Direction Violated	The event is triggered when an object moves in the prohibited direction of travel.
Tamper Detection	The event is triggered when the scene unexpectedly changes.
Crowd Size	This event is triggered when the number of people is exceeded over a configurable duration.
Unusual Crowd Growth	This event is triggered when a crowd size grows unexpectedly.
Unusual Crowd Size	This event is triggered when an unusual crowd size is detected.

² Analytics capabilities, including detection range, may vary by camera line. Please consult the Avigilon Self-Learning Video Analytics Design Guide for details

SUPPORTED CLASSIFIED OBJECT TYPES				
Object Types in Outdoor Mode ³ Vehicle, sub-types: Car, Pickup Truck, Large Truck, Van, Bicycle, Motorcycle, Bus Person				
Object Types in Indoor Mode	Person			

 $^{\rm 3}$ In-ceiling mode does not support object types, e.g., vehicles.

SUPPORTED AUDIO ANAI	SUPPORTED AUDIO ANALYTICS EVENTS				
Gunshot ⁴	Up to 100 meters				
Scream	Up to 15 meters				
Glass Break	Up to 15 meters				
Car Alarm	Up to 30 meters				
Smoke Alarm	Up to 15 meters				
Dog Bark	Up to 15 meters				
Tire Screech ⁵	Up to 15 meters				
Loud Noise	Up to 40 meters				
Ultrasonic Panic Alarm ⁶	Up to 40 meters				

⁴ Optional add-on license required.

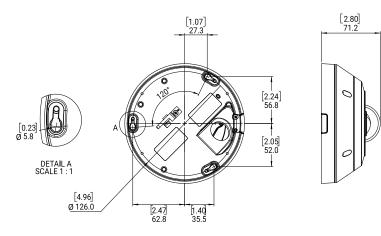
⁵The detection range is limited to up to 8 meters in loud environments.

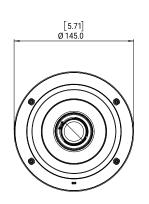
⁶The detection range is influenced by the quality and power of the device used to create the panic alarm.

AVIGILON CONTROL CENTER (ACC) VERSIONS SUPPORTED FEATURES

ACC Version 7.12.4 or higher	All supported analytic events with people as classified objects. H.265 supported. Fisheye dewarping is not supported on ACC versions earlier than 7.12.2.
ACC Version 6.14.24 or higher	H.265 supported. Fisheye dewarping is not supported on ACC versions earlier than 6.14.24. Analytics are only supported on ACC 7 systems.

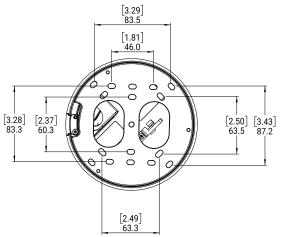
Outline Dimensions Surface Mount Camera with Mounting Plate

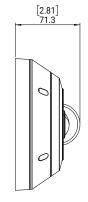


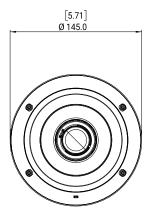


[X.XX]	INCHES
X.X	MM

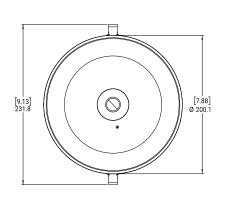
Surface Mount Camera without Mounting Plate

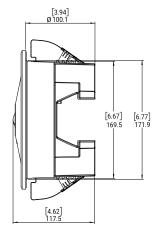






In-Ceiling Mount Camera

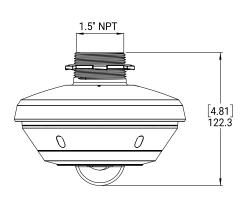


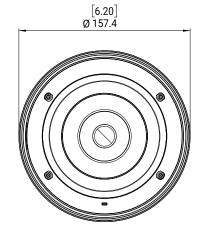




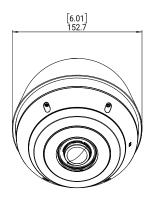
Pendant Mount Camera

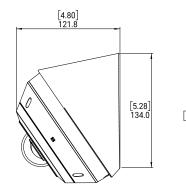
[X.XX]	INCHES
X.X	MM

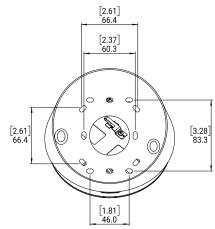




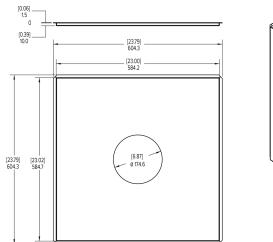
Wedge Mount Camera

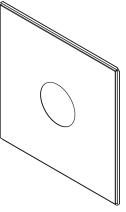






Metal Ceiling Panel







Ordering Information Surface Mount Camera

PART NUMBER	MP	WDR	ANALYTICS	LENS	IR	IP66/IP67
8.0C-H6A-FE-180-D02	8.0	\checkmark	\checkmark	1.74 mm		\checkmark
8.0C-H6A-FE-180-D02-IR	8.0	\checkmark	\checkmark	1.74 mm	\checkmark	\checkmark
8.0C-H6A-FE-360-D01	8.0	\checkmark	\checkmark	1.4 mm		\checkmark
8.0C-H6A-FE-360-D01-IR	8.0	\checkmark	\checkmark	1.4 mm	\checkmark	\checkmark
12.0C-H6A-FE-360-D01	12.0	\checkmark	\checkmark	1.74 mm		\checkmark
12.0C-H6A-FE-360-D01-IR	12.0	\checkmark	\checkmark	1.74 mm	\checkmark	\checkmark

In-Ceiling Mount Camera

PART NUMBER	MP	WDR	ANALYTICS	LENS	IR	IP66/IP67
8.0C-H6A-FE-DC1	8.0	\checkmark	\checkmark	1.4 mm		\checkmark
12.0C-H6A-FE-DC1	12.0	\checkmark	\checkmark	1.74 mm		\checkmark

Optional Camera Licenses and Accessories

ACCESSORY PART NUMBER	DESCRIPTION
180-FE-WG-MT	Wedge wall mount for 180 Fisheye
AVO-FE-ACC-KIT	Install Accessory Kit for Fisheye Dome
MSI-FE-DC-KIT	Install Accessory Kit for Fisheye In-Ceiling
AVO-FE-NPT-ADPT	NPT Adapter For Fisheye Dome
MSI-FE-CPNL	Ceiling Panel for Fisheye In-Ceiling
WLMT-1021	Pendant wall mount, compatible with H5A-FE-MT-NPTA1
PLMT-1001	Pole mount, compatible with WLMT-1021
CRNMT-1001	Aluminum corner mounting bracket, compatible with WLMT-1021
CAM-FIPS	Camera license to enable FIPS Level 1 cryptographic mode on any H5A camera

Support

For product support, visit: avigilon.com or sales@avigilon.com





Motorola Solutions, Inc. 500 West Monroe Street, Chicago, IL 60661 U.S.A. motorolasolutions.com

© 2025, Avigilon Corporation. All rights reserved. MOTOROLA, MOTO, MOTOROLA SOLUTIONS and the Stylized M Logo are trademarks or registered trademarks of Motorola Trademark Holdings, LLC and are used under license. All other trademarks are the property of their respective owners.

20250116-en